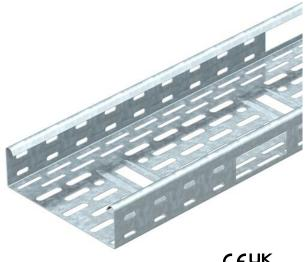
Technical data sheet Cable tray IKS 60 FS

Item number: 6087116





IKS 60 = installation cable tray system with 60 mm side height. Permeable cable tray system to VdS guideline 2092 with 30% hole surface for use under sprinkler systems.

Bottom penetration from width 200 mm. Offset side holes every 300 mm. Connecting parts should be ordered in the appropriate quantity. Magnetic shield insulation without cover 20 dB, with cover 50 dB.

CER

St

Steel

FS

Strip galvanized

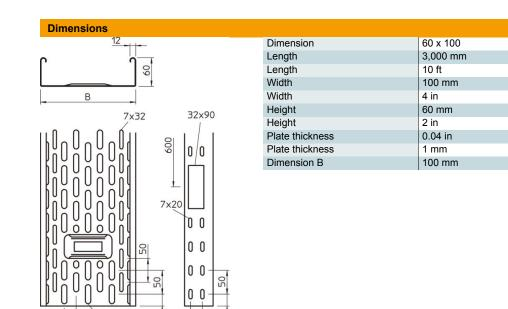
Master data

Item number	6087116
Description 1	Cable tray IKS
Description 2	with side penetration
Manufacturer	OBO
Dimension	60x100x3000
Material	Steel
Surface	Strip galvanized
Surface standard	DIN EN 10346
Smallest sales unit	3
Unit of quantity	Metre
Weight	155.34 kg
Weight unit	kg/100 m

Technical data sheet Cable tray IKS 60 FS







25

To	ahni	امما	data

11x40

12.5

Connector version	Without connectors
Mounting system fastening type	Floor Ceiling Wall
Walkable	no
Maintain electrical functions	no
With cover	no
Mounting perforation in base	yes
NATO hole pattern	no
Usable cross-section	58 cm ²
Usable cross-section	5800 mm²
Rustproof steel, pickled	no
Side perforation	yes
Wide-span version	no
Load test type according to IEC 61537	Type II
Type of connector, cable support system	Screwed

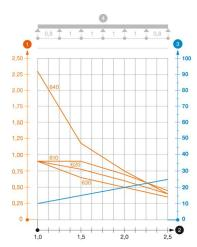
Technical data sheet Cable tray IKS 60 FS





Loads

Insertable support spacings, min.	1 m
Insertable support spacings, max.	2.5 m
Support spacing 1.0 m	0.9 kN/m
Support spacing 1.5 m	0.9 kN/m
Support spacing 2.0 m	0.7 kN/m
Support spacing 2.5 m	0.45 kN/m



Load diagram, cable tray, type IKS 60

- Permitted cable tray/ladder load in kN/m without man load
- 2 Support width in m
- Rail bend in mm at permitted kN/m
- Load scheme during testing
- Load curve with cable tray/ladder width in mm
- Strut bend curve according to support width